

The sophisticated Grand Tourer

The most driver-orientated model in the Phantom Family, the latest expression of Phantom Coupé is a sleek and seductive combination of classical proportions, powerful presence and breathtaking detailing. Inspired by the Phantom II Continental of the 1930s, the Phantom Coupé is a celebration of sporting style and glamour:





A unique Presence

Phantom Coupé's sporting credentials are evident at first glance. The powerful profile and low-slung carriage give an instant impression of strength. Its purposeful look is further enhanced by the visible exhausts and 21" wheels.

And these are wheels like no other. They are the largest fitted as standard to a production car, and are perfectly proportioned at half the Phantom Coupé's height. The wheels create the iconic Rolls-Royce stance, and you can choose from 12 different specifications, each of which has its own special character. They even sport self-righting centres to ensure the monogram is always correctly aligned.









Steel

To amplify the Phantom Coupé's sleek presence, the bonnet and windscreen surround are finished in brushed steel and match the radiator shell. Applied in straight lines from the windscreen to the grille, the stylish brushed finish adds a linear look perfectly in keeping with the car's informal elegance.

You can also specify a grille surround in polished steel, or coloured to match the paintwork of your choice. Whatever your preference, the iconic Rolls-Royce grille itself has been subtly redesigned and now reclines backwards for a more streamlined appearance.

A sense of inner SPACE

Behind the generous coach doors you will find a calm interior that makes any journey as rewarding for the passenger as for the driver. Featuring high-gloss veneers, wide expanses of luxurious natural grain leather and chrome fittings, the Phantom Coupé is quite simply a pleasure to be in.

You notice the promise of performance as soon as you take your seat. The thicker rimmed steering wheel offers greater grip, enhancing your driving pleasure. To add a personalised touch, you can also specify metal steering wheel spokes.







Enjoy your own SKyscape

Experience the romance of the night sky as you travel. Covering the entire length of the roof lining, a constellation of 1,600 fibre-optic lights creates the impression of a star-filled night. Bright enough to read by on the highest setting, they can be switched off completely or dimmed to a soothing glow.

In Phantom Coupé you have got the best seats in the house, with wide expanses of hand-stitched leatherwork and colour permeating right through the full grain. All front and rear seats feature heating, and you can also add your own touches by specifying contrast stitching, piping and leather headlining.









Advanced technology

Phantom Coupé has a full complement of advanced technology both under the bonnet and throughout the passenger space. Everything is designed to work in unison. The result is fingertip control and a dynamic connection with the road, making driving a simple pleasure.

New camera systems offer all-round views of Phantom Coupé. The front and side cameras offer clear views of the road in either direction, when you exit a junction, while the rear and top view give you a 360 degree view, making parking and reversing effortless.





Pure delight

Phantom Coupé features a state-of-the-art infotainment system and an unrivalled sound system to make every journey more enjoyable. You will marvel at the deep, rich sound of the audio system's thirteen speakers and two bass speakers housed in 16-litre acoustic chambers under the floor:








Dynamic driving

For the ultimate in performance, our Dynamic Package accentuates the sporty manoeuvrability.

From the stiffer suspension to the thicker steering wheel, from the alternative gearbox tuning to the linear braking characteristics, the Dynamic package delivers the edge you would expect from a classic Coupé with the elegance and power of Phantom.









Bespoke to you

Our Bespoke programme allows you to create a unique car that reflects your tastes precisely. From the smallest detail to the biggest of statements, feel free to share your suggestions with your dealer or our Bespoke team. Our engineers and craftspeople can then bring them to life.





Unique details

Add personal touches and embellishments to create a car that is truly unique to you. For instance, you may choose to add personalised monogram embroidery into the headrests, footplates or inlays on the passenger panel. Even the Spirit of Ecstasy can be finished to your tastes, illuminated or gold plated for example.

When it comes to colour, anything is possible. Rolls-Royce has an incredible 44,000 hues ready for you to choose from. The Bespoke Team can even create a unique shade and name it after you. And for a final flourish, the distinctive coachlines can be added, painstakingly hand painted with a brush made from ox and squirrel hair.



Phantom Coupé Technical Specification





Dimensions		Performance*	
Vehicle length	5612 mm / 220.9 inches	Top speed	155 mph / 250 km/h (governed)
Vehicle width	1987 mm / 78.2 inches	Acceleration 0-60 mph	5.6 sec
Vehicle height (unladen)	1598 mm / 62.9 inches	Acceleration 0-100 km/h	5.8 sec
Wheelbase	3320 mm / 130.7 inches		
		Fuel Consumption – Exhaust Emissions Standard EU-5	
Weight		Urban	22.8 ltr/100 km / 12.4 mpg (lmp.)
Unladen weight (DIN)	2580 kg / 5688 lb	Extra urban	10.2 ltr/100 km / 27.7 mpg (lmp.)
Curb weight (USA)	2629 kg / 5795 lb	Combined consumption / range	14.8 ltr/100 km / 19.1 mpg (Imp.)
		CO_2 emissions (combined)	347 g/km
Engine			
Engine / cylinders / valves	V / 12 / 48	Fuel Consumption (USA and Canada) [†]	
Fuel management	Direct injection	City (USA)	11 mpg
Maximum torque @ engine speed	720 Nm / 531 lb ft @ 3500 rpm	Highway (USA)	19 mpg
Power output @ engine speed	453 bhp / 460 PS (DIN) / 338 kW @ 5350 rpm	City (Canada)	TBC
		Highway (Canada)	TBC

^{*}Manufacturer's test results. Actual acceleration results may vary depending on specifications of the vehicle, road and environmental conditions, testing procedures and driving styles. These results should be used for comparison only and verification should not be attempted on public roads.

[†] EPA (Preliminary) – Use estimated mpg for comparison with other cars. Your mileage may vary with options, driving conditions, driving habits, the car's condition, speed and trip length. Actual highway mileage will probably be less. The fuel efficiency data was determined using approved Transport Canada Test Methods.

Il illustrations and specifications are based upon current information available as at October 2013. Colours may vary.
olls-Royce Motor Cars Limited reserves the right to make changes at any time without notice. Images may show optional equipment and specific country variants ay differ. Quoted speed and acceleration may vary. Model year designation on any particular model may be longer or shorter than 12 months. Rolls-Royce Motor ars Limited makes all reasonable efforts to provide accurate information; however, there is no guarantee of accuracy.
o liability is assumed by Rolls-Royce Motor Cars Limited. Additional information may be obtained from your Rolls-Royce Motor Cars authorised dealership.
S distributor: Rolls-Royce Motor Cars NA, LLC, Woodcliff Lake, NJ 07677-7731.
Copyright Rolls-Royce Motor Cars Limited 2013. Not to be reproduced or transmitted. The Rolls-Royce name and logo are registered trademarks owned by or ensed to Rolls-Royce Motor Cars Limited.

Part number 01 92 2 286 812